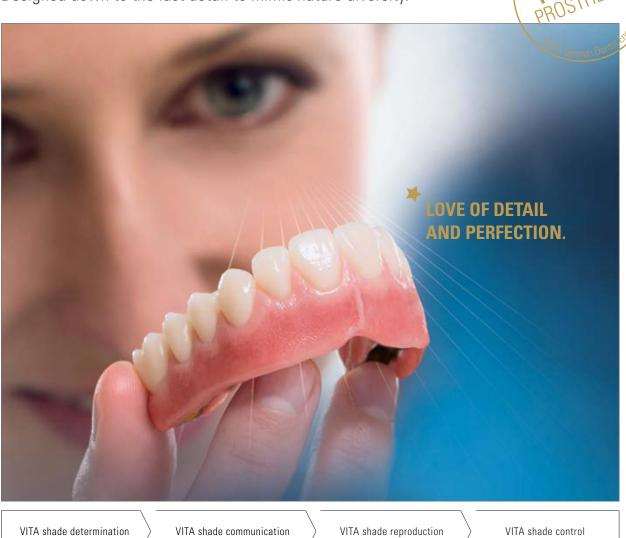
VITA PHYSIODENS®

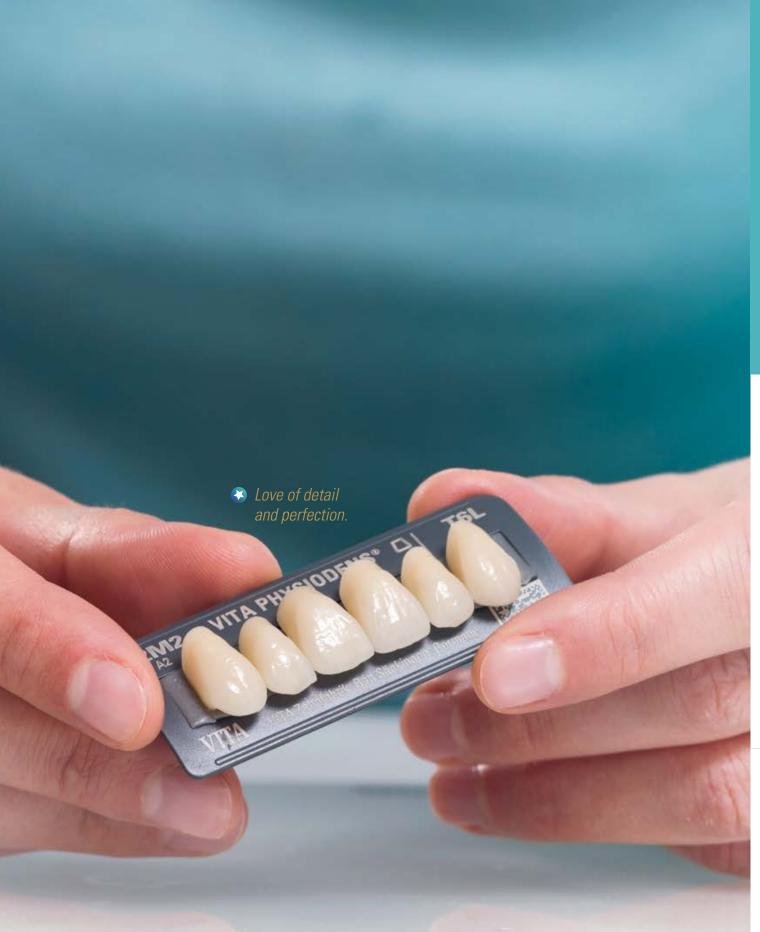
Designed down to the last detail to mimic nature diversity.



Date of issue: 2021-09

VITA





AND COMPONENTS

DETAILED, LIFELIKE AND SIMILAR TO NATURAL ESTHETICS



What?

What for?

- VITA PHYSIODENS are natural, three-dimensional premium denture teeth made of highly resistant MRP composite material for detailed, natural dentures.
- VITA PHYSIODENS integrate harmoniously into the remainder of the natural dentition and are particularly suitable for partial and hybrid dentures.






Best integration

Lively play of light

Reliable masking

High durability

- Good integration in the remaining natural dentition through detailed, multi-layered moulds
- Lively play of light through elaborate surface texture
- Reliable masking of tertiary structures via greater tooth volumes
- High durability thanks to abrasion-resistant MRP composite material





VITA PHYSIODENS enables

- harmonious integration into the remainder of the natural dentition thanks to multi-layered, natural moulds
- true-to-life reproduction for a natural appearance thanks to distinctive, vital edge characteristics



FACTS AND FEATURES

TEMS AND COMPONENT

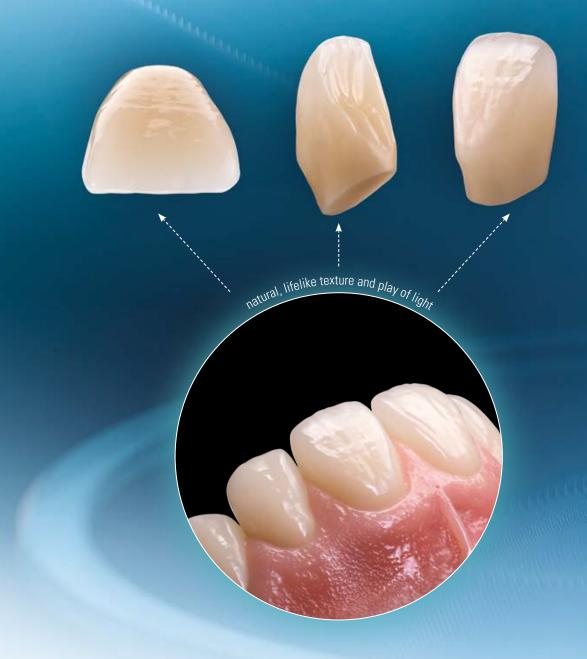


- reliable masking of secondary/tertiary structures thanks to high basal tooth volumes
- natural gingiva design thanks to natural, three-dimensional cervical dimensions





MULTI-FACETED PLAY OF SHADE AND LIGHT



VITA PHYSIODENS shows

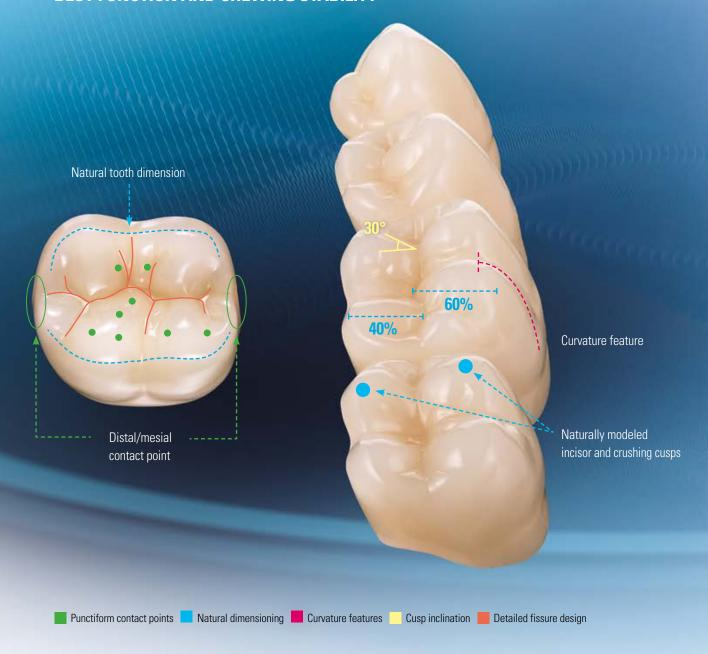
- a lifelike play of light thanks to an elaborate surface texture
- natural shade gradient thanks to multi-layered 3D-layered structure



THE ANATOMICAL LAYERING PROVIDES THE APPEARANCE OF A VERY NATURAL LINE OF TEETH."

Hans Jürgen Lange, Master Dental Technician, Darmstadt, Germany

BEST FUNCTION AND CHEWING STABILITY

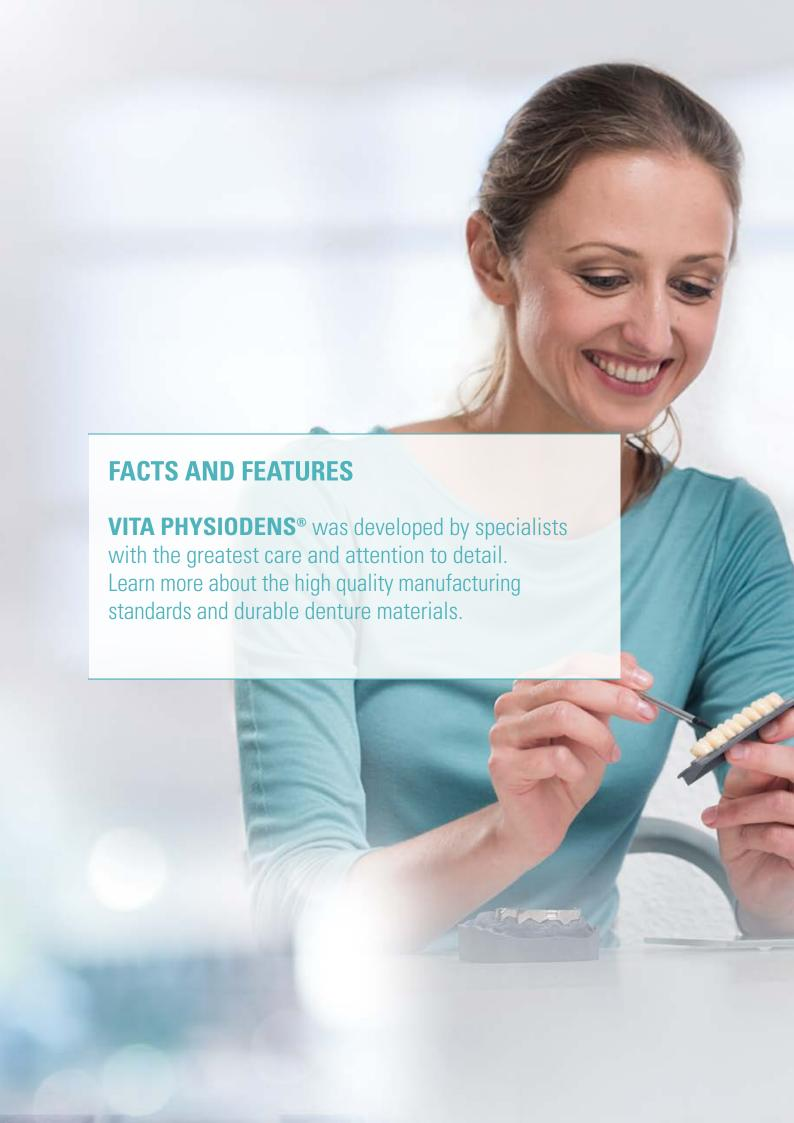


VITA PHYSIODENS enables


- simple restoration of function thanks to chewing surfaces with natural morphology
- intuitive centric finding and good occlusion thanks to centric-supported occlusal design











FOR THE BEST QUALITY - 100% GERMAN DENTAL ENGINEERING BY VITA



1.

Development, design and mould construction

Optimized for practical use

VITA PHYSIODENS was jointly developed by VITA engineers and dental technicians based on the pattern of natural teeth. The highest quality and passion, as well as the best craftsmanship from southern Germany are combined in these denture teeth.

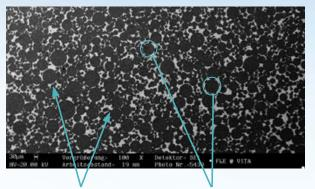


2.

High-quality materials

For high durability

VITA PHYSIODENS are made of MRP composite (Microfiller Reinforced Polymer Matrix). The highly cross-linked polymer matrix with homogeneously distributed and polymerized silicon dioxide filling materials, ensures very good wear resistance.



Matrix with polymerized SiO₂

PMMA pearls



Manufacturing

For outstanding prosthetics

With great attention to detail, specially trained professionals produce individual, custom-designed VITA PHYSIODENS Anterior Teeth – for natural looking prosthetics with lifelike shade and play of light.





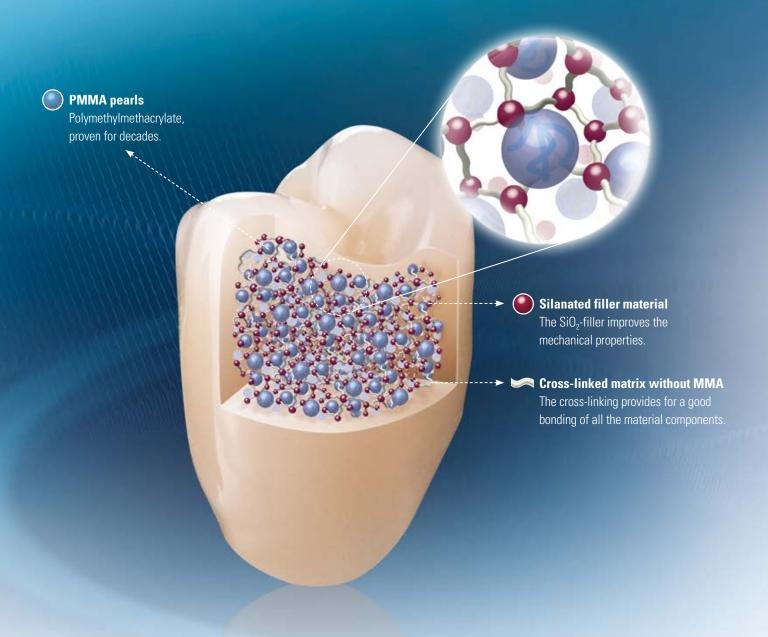
Quality assurance

For reliable results

Each denture tooth goes through a multi-step quality control process and is carefully inspected by experienced experts – for the best quality in materials, shape and shade.



MRP COMPOSITE: THE SiO₂-ENHANCED POLYMER MATRIX

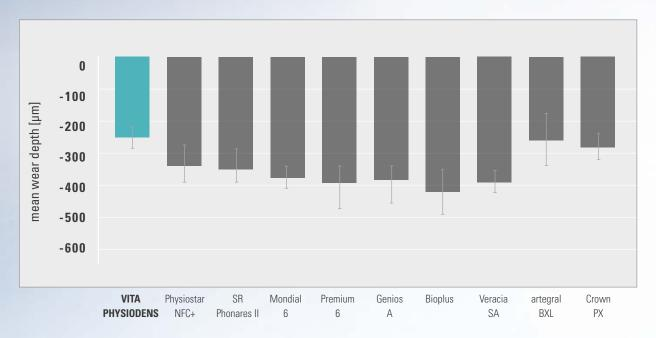


VITA PHYSIODENS

- has a Microfiller Reinforced Polymer Matrix (MRP) for long-lasting prosthetic restorations
- enables efficient grinding and polishing due to optimum material homogeneity and edge stability

HIGHLY RESISTANT IN THE WEAR TEST

Wear study



Graphic: Average depth of the signs of wear of the abovementioned tooth lines after pin-on-block wear test in the chewing simulator with steatite balls as antagonist and eight test samples each per line.

Source: University of Regensburg, Prof. Dr. M. Rosentritt, Test Report No. 280_2, Report 11/15 ([1], see reverse side of prospectus).

VITA PHYSIODENS

- allows the expectation of good clinical results thanks to the highly resistant MRP composite material
- demonstrates the greatest wear resistance in tests of all investigated tooth lines

EXCELLENT SHADE ACCURACY TO THE SHADE GUIDE Reliable shade reproduction for natural results

VITA PHYSIODENS

- enables reliable shade reproduction thanks to excellent shade accuracy to the VITA shade standard
- shows the best shade match on average in the test for A1, A2 and A3 of all investigated anterior tooth lines

Shade match with VITA classical A1-D4® shade standard*

	3.50					
	3.30					
Mean values $[\Delta E^*_{ab}]$	3.10	SR Vivodent DCL				
	2.90	2.80				
	2.70		Bioplus			
	2.50		2.40		Acceptance	
	2.30				threshold value	
	2.10					
'alnı	1.90	Pala Mondial 6				
an v	1.70	1.60				
Me	1.50			VITA PHYSIODEI		
	1.30			1.30	Visibility	
	1.10				threshold	
	0.90					
	0.70					
	0.50					
	0.30					

Tooth lines

Graphic: Mean value of the shade correspondence/deviation of the abovementioned tooth lines to/from the VITA classical A1–D4* shade scale in shades A1, A2 and A3. The measurements were conducted on randomly selected anterior tooth sets (tooth 21, 22) with common geometry in the shades A1, A2, A3 via an electronic tooth shade meter (Shadepilot by DeguDent).

Source: Johannes Gutenberg University of Mainz, Dr. M.Sc. Christopher Igiel, Report 05/17 ([2], see reverse side of prospectus).

Specification of the tooth lines tested*:

- SR Vivodent DCL; geometry: A14
- Bioplus; geometry: L68
- Pala Mondial 6; geometry: R455
 VITA PHYSIODENS®; geometry: T2S

^{*)} Note: The results only allow an initial statement to be made about the trend, as shades can deviate depending on the geometry and production batch of the respective tooth line.





SHADES AND MOULDS

VITA PHYSIODENS® Anterior

> Available shades

- 28 x VITA SYSTEM 3D-MASTER® shades OM1, 0M3, 1M1-5M3
- 15 x VITA classical A1–D4® shades A1–D4 (without B1)

> Available moulds/sets

- 21 x upper anterior tooth moulds (divided into four mould groups)
- 8 x lower anteriors tooth moulds

VITA PHYSIODENS® Posterior

> Available shades

- 27 x VITA SYSTEM 3D-MASTER® shades 0M3, 1M1-5M3
- 15 x VITA classical A1–D4® shades A1–D4 (without B1)

> Available moulds/sets

- 6 x upper posterior tooth moulds
- 6 x lower posteriors tooth moulds







 $[\]ensuremath{^{*}}\xspace$) Bleached shade(s) 0M1 and 0M3 available exclusively for selected mould(s).

^{**)} Mould(s) only available in VITA SYSTEM 3D-MASTER shade(s).

RECOMMENDED COMBINATIONS

PHYSI	TA ODENS erior	VITA PHYSIODENS Posterior		
UJ / No.	LJ / No.	UJ / No.	LJ / No.	
mm	mm	mm	mm	
01S 42.3	L1S 33.0	21E 30.5	21E 32.7	
02L 45.7	L2M 34.5	22E 32.9	22E 33.7	
03M 47.2	L3M 36.3	23E 33.5	23E 34.6	
04L 49.2	L6L 38.2	24E 34.8	24E 36.1	
05L 50.1	L6L 38.2	24E 34.8	24E 36.1	
06L 51.3	L8L 43.5	25E 36.7	25E 37.3	
T6S 41.0	L1S 33.0	21E 30.5	21E 32.7	
T2S 44.9	L2M 34.5	21E 30.5	21E 32.7	
T1S 45.3	L1S 33.0	20E 29.4	20E 31.0	
T3M 45.6	L3M 36.3	22E 32.9	22E 33.7	
T4M 45.6	L4M 35.5	22E 32.9	22E 33.7	

PHYSI	TA ODENS erior	VITA PHYSIODENS Posterior		
UJ / No.	LJ / No.	UJ / No.	LJ / No.	
T5M 46.2	L3M 36.3	23E 33.5	23E 34.6	
T6L 47.3	L5M 37.0	23E 33.5	23E 34.6	
T7M 47.5	L7L 38.2	23E 33.5	23E 34.6	
T8L 49.0	L5M 37.0	24E 34.8	24E 36.1	
T9L 49.6	L6L 38.2	25E 36.7	25E 37.3	
X1M 46.3	L3M 36.3	23E 33.5	23E 34.6	
X2L 46.2	L4M 35.5	23E 33.5	23E 34.6	
X3L 47.8	L5M 37.0	24E 34.8	24E 36.1	
Z1S 44.1	L1S 33.0	21E 30.5	21E 32.7	
Z2S 47.5	L5M 37.0	22E 32.9	22E 33.7	

upper jaw (UJ) / lower jaw (LJ)

ASSORTMENTS AND STORAGE





VITA PHYSIODENS mould chart

Handy metal case with all moulds for tooth selection:

• VITA PHYSIODENS Anterior and Posterior

VITA PHYSIODENS tooth storage

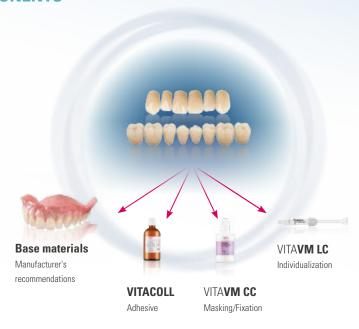
Posterio

- X-small*: 50 sets / 400 posteriors
- Small*: 100 sets / 800 posteriors
- Medium*: 200 sets / 1600 posteriors
- Large*: 300 sets / 2400 posteriors

Available in VITA classical A1- D4® and VITA SYSTEM 3D-MASTER® shades.**

- *) Note: You will receive the most frequently used moulds and shades with the packaged tooth storage. We are also happy to put together storage systems according to your individual specifications.
- **) see available shades

SYSTEM COMPONENTS



BEST SOLUTIONS FOR THE TREATMENT WORKFLOW

Moulding/ model fabrication



 For situational/functional molding, use appropriate impression trays and impression materials.

Shade determination*



 For the shade determination of the remaining dentition, use VITA Easyshade V or a VITA shade guide.

Model analysis/ mould selection



 Use the VITA mould chart after the model analysis of the tooth shape(s) to select the appropriate VITA denture teeth.



Use **appropriate wax and processing tools** for the wax setup and chewing simulation.

Wax setup



For a secure bond of VITA denture teeth to the base materials, use the **adhesive agent VITACOLL**.

Bonding



Use the **cold/hot polymerisate recommended by VITA** for the fabrication of the base, e.g., using an injection or pressure-packing technique.

Base fabrication



 For the fabrication, use suitable polishing instruments, and for individualization, the veneering composite VITA VM LC flow.

Finishing

^{*)} Visual or technical shade determination only takes place if there is any remaining natural dentition.

NOTES

NOTES

WE ARE HAPPY TO HELP

> More information about the products and processing is also available at **www.vita-zahnfabrik.com**

6 Hotline Sales Support

Mrs. Carmen Holsten and her team (Internal Sales Department) will be glad to assist you with orders or questions about the delivery, product data and marketing materials.

Phone +49 (0) 7761 / 56 28 84
 Fax +49 (0) 7761 / 56 22 99
 8:00 a.m. to 5 p.m. CET
 E-mail: info@vita-zahnfabrik.com

Technical Hotline

If you have technical questions concerning VITA PROSTHETIC SOLUTIONS, you can contact Dr. Michael Tholey and his team from Technical Service.

Phone +49 (0) 7761 / 56 22 22
 Fax +49 (0) 7761 / 56 24 46
 8:00 a.m. to 5 p.m. CET
 E-mail: info@vita-zahnfabrik.com



VITA PROSTHETIC SOLUTIONS –

For the best dental prosthetics: natural, reliable, rich in variation.





Efficient CAD/CAM prosthetic for greater productivity.





Vivid play of shape and shade for natural results.

Manufacturing high-end dentures

VITA PREMIUM PROSTHETIC offers you high-value MRP-composite teeth with a naturally vivid play of shape and shade for the best, highly esthetic full, partial and implant-retained dentures.

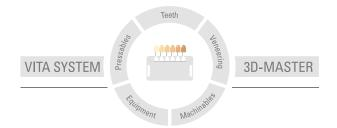
More information about VITA PHYSIODENS is available at www.vita-zahnfabrik.com/prosthetics

1. Bibliography

- Abrasion investigation at the University Hospital of Regensburg
 Prof. Dr.-Ing. Martin Rosentritt, Head of Research Division,
 University Hospital of Regensburg, Polyclinic for Dental Prosthetics,
 Regensburg; Report: Test Report Number 280_2, 11/15
- Shade measurements for prosthetic teeth, University of Mainz Dr. M.Sc. Christopher Igiel, Research Associate, Johannes Gutenberg University of Mainz, Polyclinic for Prosthetics, Mainz; Report: 05/2017

For detailed test data, see technical and scientific documentation for VITA denture teeth;

Download via www.vita-zahnfabrik.com/prosthetics



Please note: Our products must be used in accordance with the instructions for use. We accept no liability for any damage resulting from incorrect handling or usage. The user is furthermore obliged to check the product before use with regard to its suitability for the intended area of applications. We cannot accept any liability if the product is used in conjunction with materials and equipment from other manufacturers that are not compatible or not authorized for use with our product and this results in damage. The VITA Modulbox is not necessarily a component of the product. Date of issue of this information: 2021-09

After the publication of this information for use any previous versions become obsolete. The current version can be found at www.vita-zahnfabrik.com

VITA Zahnfabrik has been certified and the following products bear the mark

C€0124

 $\textbf{VITA PHYSIODENS}^{\$}, \textbf{VITACOLL}^{\$}, \textbf{VITAFOL}^{\$} \textbf{ H, VITAVM}^{\$} \textbf{ LC and VITAVM}^{\$} \textbf{ CC }$



The products/systems of other manufacturers mentioned in this document are registered trademarks of the respective manufacturers.



will VITA Zahnfabrik H. Rauter GmbH & Co.KG
Spitalgasse 3 · D-79713 Bad Säckingen · Germany
Tel. +49(0)7761/562-0 · Fax +49(0)7761/562-299
Hotline: Tel. +49(0)7761/562-222 · Fax +49(0)7761/562-446
www.vita-zahnfabrik.com · info@vita-zahnfabrik.com

f facebook.com/vita.zahnfabrik